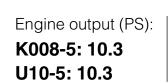
For Earth, For Life

KUBOTA MINI-EXCAVATOR



Kubota

U10-5

Machine weight (kg): K008-5: 975 U10-5: 1,125

Ultra-compact dimensions, enhanced oper zero tail swing...everything you need to ge

There's a lot to like about Kubota's new mini excavators. They're ultra-compact so you easily work in tight spots. They also have an improved control layout, and upgraded comfort features to keep you working efficiently and comfortably. Best of all, you can depend on these Kubota mini excavators to get the job done with speed and efficiency.



U10-5

ator protection, t the job done.

0-5



KUBOTA STAGE V ENGINE

Highly trusted in the compact industrial machinery market, the efficient combustion created by our engine's unique Three Vortex Combustion System reduces exhaust emission and noise. Its layout also puts most components within easy reach for faster maintenance. Furthermore, it is now fully Stage-V compliant.



The control levers have been moved to the sides of the seat for a better, more relaxed operator working posture and improved forward visibility.



PERFORMANCE

Small in size, the Kubota mini excavators are big in performance and safety. From an adjustable track gauge and two-speed travel pedal (U10-5 only) to Engine Safety Start and a new boom-mounted LED work light, this mini excavator is designed for maximum performance and safety.

ADJUSTABLE TRACK GAUGE

With easy, single-lever operation, the K008-5 and U10-5's hydraulically adjustable track gauge reduces in seconds—down to 700 mm (K008-5) and 750 mm (U10-5)—to enable navigation in narrow spaces. Conversely, you can widen the track gauge all the way out to 860 mm (K008-5) and 990 mm (U10-5) to provide a substantial increase in stability (15% for the K008-5 and 7% for the U10-5), even while operating with hydraulic breakers. With the simple removal of one pin, its quick-fold blade adjusts in size instantly. When adjusted down, these mini-excavators can easily fit through most doorways, permitting access inside of buildings.

TWO-SPEED TRAVEL PEDAL (U10-5 only)

This pedal lets you easily switch between high and low speeds, so you can work at your own pace. Simply depress the pedal for high-speed travel, or release it for low speed. This feature makes travelling between onsite locations more efficient.



DIGGING RANGE


The Kubota mini excavators excel at digging, with surprisingly wide working and digging ranges for such compact excavators.

HYDRAULIC CONTROL SYSTEM (U10-5 only)

The U10-5's hydraulic control system means smoother operation, improved feel, and an increase in digging productivity.

BOOM CYLINDER PROTECTION DESIGN

Notice the clean, hose-free look of the K008-5 and U10-5's boom? That is because all of their hydraulic hoses are uniquely hidden and protected inside the boom. In addition, the boom cylinder is well protected due to its location at the top of the boom.



коов-5: 700 mm

U10-5:

750 mm

/SAFETY

ENGINE SAFETY START

The Engine Safety Start system prevents the engine from starting when the levers are lowered. This system prevents unexpected excavator and attachment movement when starting the machine.

UNLOAD LEVER (U10-5 only)

The unload lever enhances work safety by preventing unintended operation of the front attachment, dozer, AUX, swiveling, or travelling when the machine is in locked position.

NEW LED BOOM WORK LIGHT

Bright LED boom work light provides plenty of illumination for nighttime tasks.



SEAT BELT ALARM AND HIGH-VISIBILITY SEAT BELT

The bright orange seat belt is a visual reminder for site safety personnel to alert if the seatbelt is being worn before the starting of the engine by the operator. Should this be forgotten, a warning function will prompt the operator to fasten it.



FOLDABLE ROPS

For additional protection, a foldable rollover protective structure is fitted as standard. Folding the ROPS down lets you easily transport the mini excavator on lorries, and travel under doorways to work indoors.



SERVICE/ SECURITY

Service and security go hand in hand to ensure that your mini excavator is always ready to go to work. Maintenance is simple, thanks to a full-opening engine cover that provides easy access to the engine and conveniently located and protected hydraulic service port pipes. And security? Provided by Kubota's sophisticated anti-theft system, of course.

FULL OPENING ENGINE COVER

The engine cover's tilt-up operation exposes most of the engine—providing easier access to components.



BATTERY ISOLATOR

The Kubota mini excavators are equipped with a battery isolator that helps to protect the entire electrical system from electrical faults.

PROTECTED HYDRAULIC SERVICE Port Pipes

With the K008-5 and the U10-5, you'll never need to replace the hydraulic service port pipes again.

To reduce the risk of damaging the hydraulic piping, the service port pipes are hidden inside the boom, and its service ports are conveniently located at the end of the boom.



TWO-PIECE Hose design

When an on-site replacement of a dozer cylinder supply hose is necessary, its two-piece design simplifies the job.



KUBOTA ANTI-THEFT SYSTEM

U10-5

Only programmed keys will enable the engine to start up. Attempting to start with an un-programmed key will activate the

alarm. Its features include an alert to remind the operator to extract the key after operation, and an LED to alert potential thieves that the system is activated.



Kubob

Standard equipment

Model	K008-5	U10-5
Engine/Fuel system		
Kubota original engine	•	•
Double-element air cleaner	•	•
Battery isolator	•	•
Undercarriage		
180 mm rubber track	•	•
Variable track	•	•
2-speed travel		•
Double flange track rollers (piece number on each track)	2 pcs	3 pcs
Hydraulic system		
Pressure accumulator		•
Hydraulic pressure checking ports	•	•
1st auxiliary circuit (AUX1) via foot pedal control	٠	•
Safety system		
Engine start safety system	•	•
Kubota original anti-theft system	•	•
Hydraulic lock system		•
Operating lever lock	•	

Model	K008-5	U10-5
Working equipment		
1 LED working light on the boom	•	•
Canopy		
ROPS (Roll-over Protective Structure, ISO3471)	•	•
Retractable orange seatbelt with alert function	•	•
Hydraulic pilot control levers with wrist rests		•

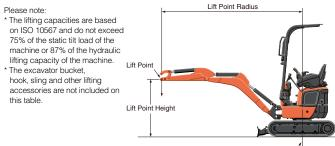
Optional equipment

Model	K008-5	U10-5
Safety system		
Travel alarm	•	•
Others		
AUX1 2-way circuit	•	•
Bio oil	•	•
Special paint	•	•
Beacon light	•	•

Lifting capacity

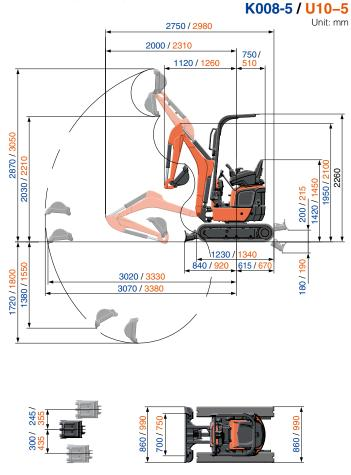
K008-5 kN (ton)									
Lift Lifting point radius (1 m)			Lifting point radius (2 m)			Lifting point radius (2.5 m)			
Point	Point Over-front Over-side			Over-front Over-side		Over-front		Over-side	
Height	Blade Down	Blade Up		Blade Down	Blade Up		Blade Down	Blade Up	
2.0 m	-	-	-	1.9 (0.20)	1.5 (0.15)	1.2 (0.13)	-	-	-
1.0 m	-	-	-	2.0 (0.21)	1.5 (0.15)	1.2 (0.12)	1.7 (0.17)	1.0 (0.10)	0.8 (0.09)
0 m	6.0 (0.61)	3.8 (0.39)	2.9 (0.29)	2.2 (0.23)	1.3 (0.14)	1.1 (0.11)	1.5 (0.16)	1.0 (0.10)	0.8 (0.08)
-1.0 m	3.6 (0.37)	3.6 (0.37)	2.9 (0.30)	1.3 (0.13)	1.3 (0.13)	1.0 (0.11)	-	-	-

l	U10–5 kN (ton)									
	Lift	Lifting point radius (1.5 m)			Lifting point radius (2 m)			Lifting point radius (max.)		
	Point	Over	-front	Over-side	Over-front Over		Over-side	Over-front C		Over-side
	Height	Blade Down	Blade Up		Blade Down	Blade Up		Blade Down	Blade Up	
	2.0 m	-	-	-	1.8 (0.18)	1.8 (0.18)	1.6 (0.16)	-	-	-
	1.0 m	3.1 (0.31)	2.8 (0.28)	2.3 (0.24)	2.3 (0.24)	1.8 (0.18)	1.5 (0.15)	-	-	-
	0.5 m	4.4 (0.45)	2.5 (0.26)	2.1 (0.21)	2.7 (0.27)	1.7 (0.17)	1.4 (0.14)	1.5 (0.15)	0.9 (0.10)	0.8 (0.08)
	0 m	4.1 (0.42)	2.4 (0.24)	2.0 (0.20)	2.6 (0.27)	1.6 (0.16)	1.3 (0.14)	-	-	-
	-1.0 m	2.6 (0.26)	2.4 (0.24)	2.0 (0.20)	1.7 (0.18)	1.6 (0.16)	1.3 (0.13)	-	-	-



Axis of Rotation

Working range



* Working ranges are with Kubota original bucket, without quick coupler. *Specifications are subject to change without notice for purpose of improvement.

Specifications

ороопоннопо				
Model		K008-5	U10-5	
Machine weight / Operating weight*1 kg		975 / 1050	1125 / 1200	
Bucket capacity std. SAE/CECE m ³		0.022 / 0.018	0.024 / 0.020	
Bucket width (with side teeth / without	side teeth) mm	368 / 350	398 / 380	
Engine				
Model		D722-E4-BH-4	D722-E4-BH-5	
Туре		Water-cooled diesel engine E-TVCS	Water-cooled diesel engine E-TVCS	
Output ISO 14396 NET	PS/rpm	10.3 / 2050	10.3 / 2050	
	kW/rpm	7.6 / 2050	7.6 / 2050	
Number of cylinder		3	3	
Bore × Stroke	mm	67 × 68	67 × 68	
Displacement	СС	719	719	
Dimensions				
Overall length	mm	2750	2980	
Overall height	mm	2260	2260	
Swivelling speed	rpm	8.3	8.3	
Rubber shoe width	mm	180	180	
Tumbler distance	mm	900	1010	
Dozer size (width \times height)	mm	700 / 860 × 200	750 / 990 × 200	
Hydraulic pumps				
P1, P2		Gear pump	Gear pump	
Flow rate	ℓ/min	10.5 + 10.5	10.5 + 10.5	
Hydraulic pressure	MPa (kgf / cm²)	16.2 (165)	17.2 (175)	
P3		-	Gear pump	
Flow rate	ℓ/min	-	3.1	
Hydraulic pressure	MPa (kgf / cm²)	-	3.9 (40)	
Max. digging force (arm / bucket)	kN (kgf)	4.5 (460) / 9.8 (1000)	5.4 (550) / 10.4 (1060)	
Boom swing angle (left / right)	deg.	55 / 55	55 / 55	
Auxiliary circuit				
Flow rate	ℓ/min	21	21	
Hydraulic pressure	MPa (kgf / cm²)	16.2 (165)	17.2 (175)	
Hydraulic reservoir	l	13.5	12.6	
Fuel tank capacity	l	12	12	
Max. travelling speed (low / high)	km/h	2	2/4	
Ground contact pressure	kPa (kgf / cm²)	28.1 (0.28)	29.0 (0.30)	
Ground clearance	mm	150	140	
Noise level				
LpA / LwA (2000/14/EC)	dB (A)	76 / 90	77 / 90	
Vibration*2				
Hand arm system (ISO 5349-1:2001)				
Digging / Levelling	m/s ² RMS	<2.5/<2.5	<2.5 / <2.5	
Driving / Idling	m/s ² RMS	<2.5 / <2.5	5.93 / <2.5	
Whole body (ISO 2631-1:1997)		•	·	
Digging / Levelling	m/s² RMS	<0.5 / <0.5	<0.5 / <0.5	
Driving / Idling	m/s ² RMS	1.15 / <0.5	2.32 / <0.5	

*1 With standard bucket ready for operation. Machine weight includes 75 kg operator.
*2 These values are measured under specific conditions at maximum engine speed and can deviate, depending on the operating status.



KUBOTA EUROPE S.A.S.

KUBOTA (U.K.) LTD

19, rue Jules Vercruysse Zone Industrielle - CS50088 95101 Argenteuil Cedex France Téléphone : (33) 01 34 26 34 34 Télécopieur : (33) 01 34 26 34 99 Dormer Road, Thame, Oxfordshire, OX9 3UN, U.K. Phone: (44) 01844-268140 Fax : (44) 01844-216685



KUBOTA Baumaschinen GmbH

Steinhauser Straße 100 66482 Zweibrücken Deutschland Telefon : (49) 0 63 32 - 487 - 0 Fax : (49) 0 63 32 - 487 - 101



